

John D. Runkle School

K-8 Family Survey Spring 2019



Report created by Panorama Education



Summary

Topic Description	Results	Comparison	
Communications	52% ▼1 since last survey	59%	K - 8 Brookline Public Schools
District Climate	52% ▼2 since last survey	60% 60%	K - 8 Brookline Public Schools
Family Engagement	47% 1 since last survey	46% 46%	K - 8 Brookline Public Schools
School Climate	66% 1 since last survey	73% 73%	K - 8 Brookline Public Schools
School Fit	63% o since last survey	66% 66%	K - 8 Brookline Public Schools
School Safety	54% •2 since last survey	59% 59%	K - 8 Brookline Public Schools

233 responses



Communications

Your average Change

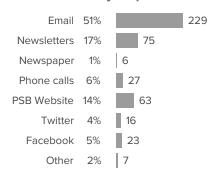
52%

1
since last survey

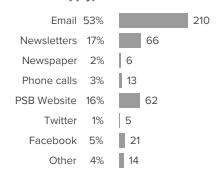
K - 8 Grouping average: 59% K - 8District average: 59% Brookline Public Schools

How did people respond?

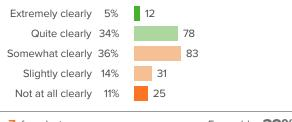
Q.1: What is the best way for the school/district to stay in communication with you? (check all that apply)



Q.2: Of the following, which source do you use the most to get information about the school/district? (check all that apply)



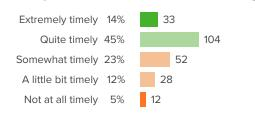
Q.3: How clearly do this school's leaders identify their goals for the school?



▼7 from last survey

Favorable: 39%

Q.4: How timely is the feedback that teachers at this school provide to students about their learning?

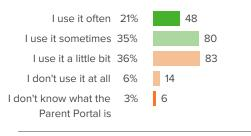


▲ 0 from last survey

Favorable: 60%



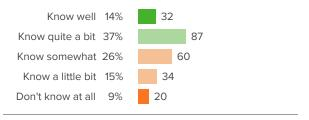
Q.5: To what extent do you use the Parent Portal to access information about your child's academic progress?



▼ 2 from last survey

Favorable: **55%**

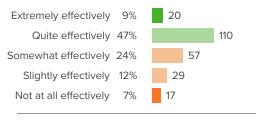
Q.6: To what extent do you know how your child is doing in school before you receive his or her report card or progress report?



▲ 10 from last survey

Favorable: 51%

Q.7: How effectively do this school's leaders communicate important information to families?



▼5 from last survey

Favorable: 56%



District Climate

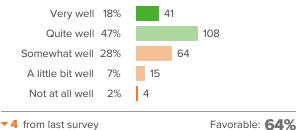
Your average Change since last survey 233 responses

K - 8 Grouping average:

District average: Brookline Public Schools

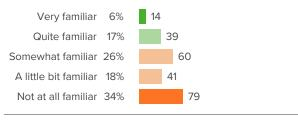
How did people respond?

Q.1: How well do district leaders communicate important information to parents/guardians?



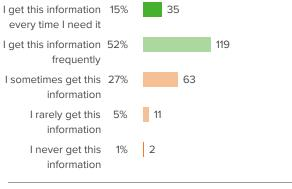
Favorable: **64%**

Q.2: How familiar are you with the Public School of Brookline's four district-wide goals?



▲ 3 from last survey Favorable: 23%

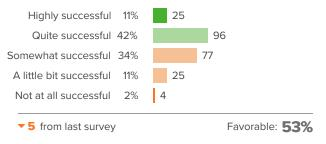
Q.3: How consistently are you able to get information about district events or news when you need it?



▼1 from last survey

Favorable: 67%

Q.4: How successful are district leaders in supporting schools to provide high quality education to students?



Page 5 of 14 | This report was created on Friday, May 17, 2019



Family Engagement

Your average Change

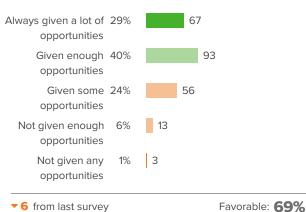
47%

1
since last survey

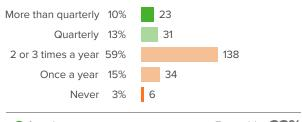
K - 8 Grouping average: 46% K - 8District average: 46% Brookline Public Schools

How did people respond?

Q.1: To what extent are parents/guardians given opportunities to be meaningfully involved at this school?

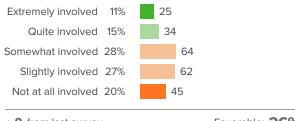


Q.2: How often do you meet in person with teachers at your child's school?



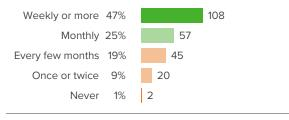
▲ 3 from last survey Favorable: 23%

Q.3: How involved have you been with parent groups at this school?



▲ **0** from last survey Favorable: **26%**

Q.4: In the past year, how often have you visited your child's school?



▼1 from last survey Favorable: 71%



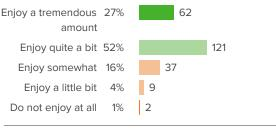
School Climate

Change Your average 66% since last survey 233 responses

K - 8 Grouping average: District average: 73% Brookline Public Schools

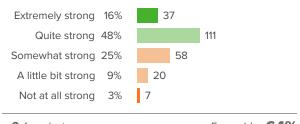
How did people respond?

Q.1: To what extent do you think that students enjoy going to this school?



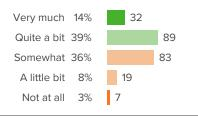
▲ 1 from last survey Favorable: 79%

Q.2: How strong is this school's sense of community?



Favorable: 64% ▲ 0 from last survey

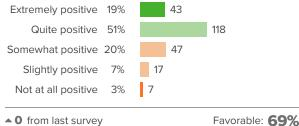
Q.3: To what extent is your child engaged in appropriately challenging levels of academics at this school?



▼2 from last survey

Favorable: 53%

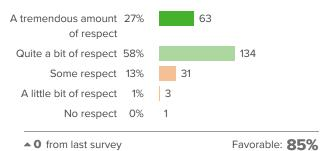
Q.4: How positive is the culture of this school?



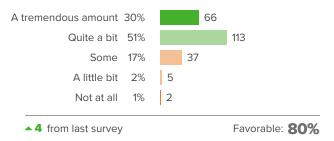
▲ 0 from last survey



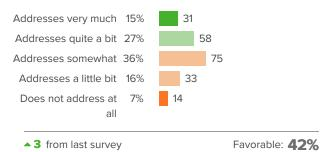
Q.5: How respectful are the relationships between staff and students at this school?



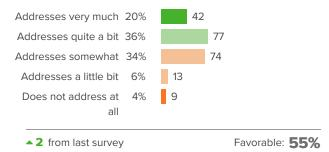
Q.6: How much does this school value the diversity of students' backgrounds?



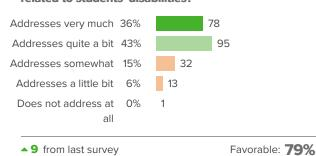
Q.7: To what extent does this school address matters related to students' socioeconomic status?



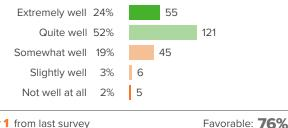
Q.8: To what extent does this school address matters related to students' race/ethnicity?



Q.9: To what extent does this school address matters related to students' disabilities?

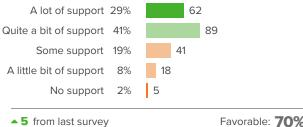


Q.10: How well do teachers and administrators at this school create a school environment that helps students learn?



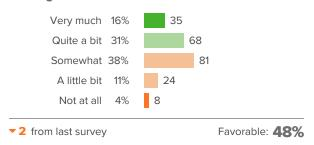


Q.11: When struggling with academics at school, to what extent does your child receive the support needed to be successful?

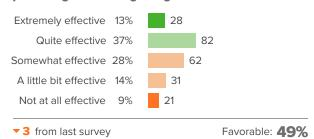


Favorable: 70%

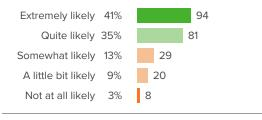
Q.12: How well does homework at this school support learning in the classroom?



Q.13: How effective is this school's leader in promoting the learning and growth of all students?



Q.14: If a friend were looking for a school to send their children to, how likely would you be to recommend this school to them?



Favorable: 75% ▲ 1 from last survey

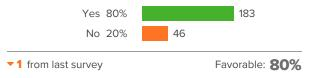


School Fit

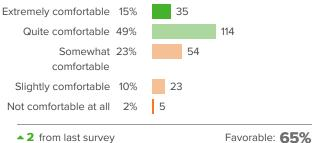


How did people respond?

Q.1: Does your child have a close relationship with at least one adult at this school?

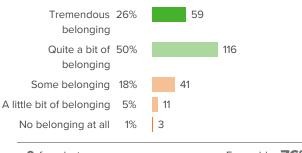


Q.2: How comfortable is your child in asking for help from adults at this school?



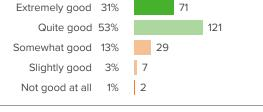
- 2 Holli last survey

Q.3: To what extent does your child feel a sense of belonging at this school?



▲ 0 from last survey Favorable: **76%**

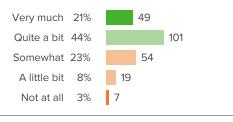
Q.4: Given your child's cultural background, how good a fit is this school?



▲ 4 from last survey Favorable: 83%



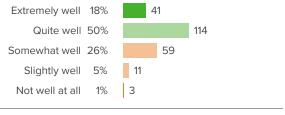
Q.5: To what extent have teachers at this school helped your child to develop effective work and study habits?



▲1 from last survey

Favorable: 65%

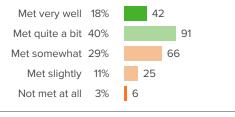
Q.6: How well do you feel this school is preparing your child for the next academic year?



▲1 from last survey

Favorable: 68%

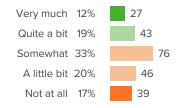
Q.7: To what extent are your child's individual learning needs met at this school?



▼5 from last survey

Favorable: 58%

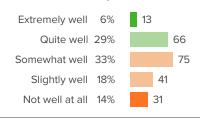
Q.8: To what extent does your child participate in extracurricular activities at this school?



▲ 0 from last survey

Favorable: 30%

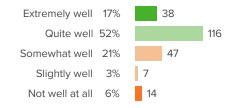
Q.9: How well do the extracurricular activities offered at this school match your child's interests?



▼3 from last survey

Favorable: 35%

Q.10: How well does the overall approach to discipline at this school work for your child?



▲ 0 from last survey

Favorable: 69%



School Safety

Your average Change

54%

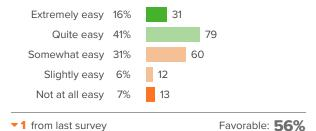
233 responses since last survey

K - 8 Grouping average: **59%** K - 8

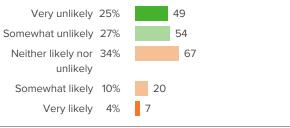
District average: **59%** Brookline Public Schools

How did people respond?

Q.1: If a student is bullied at this school, how easy is it for a child to get help from an adult?



Q.2: How likely is it that someone from this school will bully your child online?



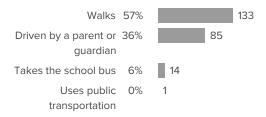
▲ 5 from last survey Favorable: **52%**



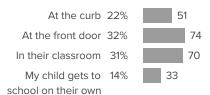
School arrival



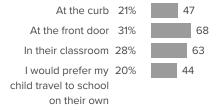
Q.1: How does your child typically get to school?



Q.2: When you/a guardian brings your child to school, where do you typically drop your child off?



Q.3: How would you prefer your child be dropped off at school?





Other questions

How did people respond?	

Q.1: Please select the grade level(s) that your child(ren) is/are in at this school this year.